Hardware for pivoting and lateral sliding in of wooden doors up to 35 kg (77 lbs.). Uniform, flush front design with even gap pattern. Pull version with handle and integrated soft closing mechanism.

Product highlights

Productivity Easy installation thanks to high degree of

pre-assembly with intuitive adjustment

Comfort Ergonomic movement support for even,

smooth movement

Aesthetics Allows constructions with and without handle –

the technology remains invisible

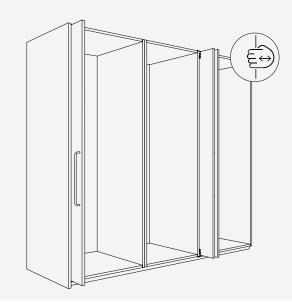
Technical specifications

10–35 kg (22 to 77 lbs.)

1900–2700 mm (6' 2 13/16'' to 8' 10 5/16'')

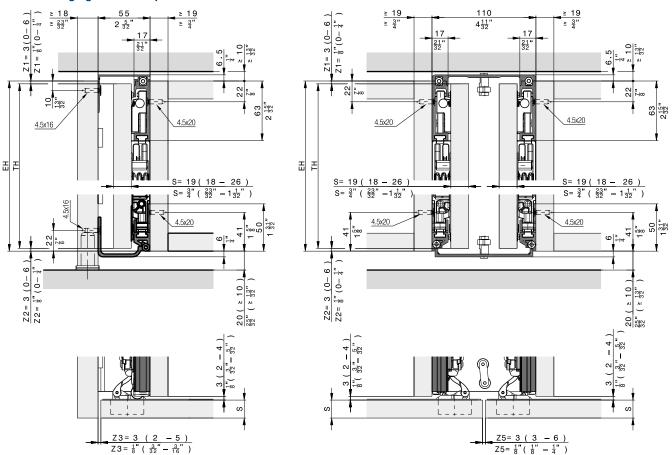
←→ 440–750 mm (1' 5 5/16" to 2' 5 17/32")

→[]← 18–26 mm (23/32'' to 1 1/32'')



Installation examples

Door striking against the top and bottom cabinet sections



Components required for one cabinet





Hawa Concepta III 35 Pull, left

	No.
Hawa Concepta III 35, basic set left, door height 1900–2700 mm (6' 2 13/16'' to 8' 10 5/16'')	30996
Hawa Concepta III 25/35, Pull slide-in set, left	31000
Upright profile L= 2474 mm (8' 1 13/32"), for door height 1900–2700 mm (6' 2 13/16" to 8' 10 5/16"), aluminum, anodized	30771

Hawa Concepta III 35 Pull, right

	No.
Hawa Concepta III 35, basic set right, door height 1900–2700 mm (6' 2 13/16" to 8' 10 5/16")	30997
Hawa Concepta III 25/35, Pull slide-in set, right	31001
Upright profile L= 2474 mm (8' 1 13/32"), for door height 1900–2700 mm (6' 2 13/16" to 8' 10 5/16"), aluminum, anodized	30771

Weight and door size ratio calculations

The maximum weight must be adapted depending on the door size ratio.

DE Türbreite / FR Largeur de porte / EN Door width / IT Larghezza anta / ES Ancho de puerta

		440	500	550	600	650	700	750	
	2700	35	35	35	35	35	35	35	
	2650	35	35	35	35	35	35	35	E
	2600	35	35	35	35	35	35	35	Maximum kg
	2550	35	35	35	35	35	35	35	
	2500	35	35	35	35	35	35	35	kg / E
ıţ.	2450	35	35	35	35	35	35	34	en F máxi
Door hight /	2400	35	35	35	35	35	35	33	Poids maximale en kg / EN kg / ES Pesos máximos en
Door	2350	35	35	35	35	35	34	32	maxi Pe
Z _	2300	35	35	35	35	35	34	31	vichte in kg / FR Poids m Pesi massimo in kg / ES
Hauteur de porte / S Altura de puerta	2250	35	35	35	35	35	33	31	
de p	2200	35	35	35	35	34	32	30	ig / F simo
teur o	2150	35	35	35	35	33	31	29	e in k mas
	2100	35	35	35	35	32	30	28	vicht Pesi
Ha/E	2050	35	35	35	34	31	29	27	S ⊨
Türhöhe / FR Ha Altezza anta / ES	2000	35	35	35	33	30	28	26	Maximale Gewichte in kg / FR jhts in kg / IT Pesi massimo in
Türhi	1950	35	35	35	32	29	27	26	E Maximale eights in kg
`₹	1900	35	35	34	31	29	27	25	eigl

DE	Türgewicht in kg / FR	Poids de porte en kg /
FN	Door weight in kg / IT	Peso anta in kg /

ES Peso de puerta en kg

	1' 5 5/16"	1' 7 11/16"	1' 9 21 "	1' 11 5"	2' 1 ¹⁹ / ₃₂ "	2' 3 ⁹ / ₁₆ "	2' 5 ¹⁷ / ₃₂ "	
8' 10 ⁵ / ₁₆ "	77	77	77	77	77	77	77	E
8' 8 ¹¹ / ₃₂ "	77	77	77	77	77	77	77	Maximum bs.
8' 6 $\frac{3}{8}$ "	77	77	77	77	77	77	77	Ma Bs
8' 4 ¹³ "	77	77	77	77	77	77	77	Poids maximale en lbs. / EN lbs. / ES Pesos máximos er
8' 2 ⁷ / ₁₆ "	77	77	77	77	77	77	77	lbs.
8' 0 ¹⁵ / ₃₂ "	77	77	77	77	77	77	75	le en
7' 10 ½"	77	77	77	77	77	77	73	iximale en lbs. / EN Ma Pesos máximos en lbs
7' 8 ½"	77	77	77	77	77	75	71	s max
7' 6 ⁹ / ₁₆ "	77	77	77	77	77	75	68	ichte in lbs. / FR Poids me Pesi massimo in lbs. / ES
7' 4 ¹⁹ "	77	77	77	77	77	73	68	_
7' 2 \frac{5}{8}"	77	77	77	77	75	71	66	Gewichte in lbs. / FR
7' 0 ²¹ / ₃₂ "	77	77	77	77	73	68	64	i iii
6' 10 11 "	77	77	77	77	71	66	62	Vichte Pes
6' 8 ²³ / ₃₂ "	77	77	77	75	68	64	60]∳=
6' 6 ³ / ₄ "	77	77	77	73	66	62	57	Maximale thts in lbs.
6' 4 ²⁵ / ₃₂ "	77	77	77	71	64	60	57	Maxii
6' 2 13 "	77	77	75	68	64	60	55	DE Maximale Ge weights in Ibs. / IT

- DE Türgewicht in lbs. / FR Poids de porte en lbs. / EN Door weight in lbs. / IT Peso anta in lbs. / ES Peso de puerta en lbs.

Hawa Configurator		

List of individual parts, which are included in the sets:

Set for 1 pivot /slide-in door up to 35 kg (77 lbs.)

	No.
Hawa Concepta III 35, basic set left, door height 1900–2700 mm (6' 2 13/16'' to 8' 10 5/16'')	30996
Hawa Concepta III 35, basic set right, door height 1900–2700 mm (6' 2 13/16" to 8' 10 5/16")	30997

1000 2700 11111 (0 2 10/10 10 0 10 0/10)						
Set consisting	of:	30996	30997	No.		
	Slot nuts for hinge attachment, plastic, black	4	4	30686		
	Mounting plate for hinge with height adjustment, steel, nickel-plated	1	1	30738		
	Concealed hinge, with soft closing mechanism and closing spring, steel, nickel plated	4	4	31070		
	Set for concealed hinges, 8 screws 4x16 mm (5/32"x5/8"), 3 door stop buffers	1	1	30811		
0	Profile for magnetic guide, with double-sided adhesive tape, steel, black, L=730 mm (2' 4 3/4")	2	2	30983		
	Euro screw, 6x13 mm (1/4"x1/2"), steel, black, set of 6 pieces	1	1	30986		
	Bottom guide track left, aluminum, anodized, L= 838 mm (2' 9")	1		30805		
	Top running track left, aluminum, anodized, L= 838 mm (2' 9")	1		31059		
Selection of the select	Countersunk head screw, 4.5x20 mm (5/32"x25/32"), steel, zinc-plated, set of 16 pieces	1	1	30810		
	Set of adjusting tools	1	1	31047		
0	Bottom guide track right, aluminum, anodized, L= 838 mm (2' 9")		1	30806		
	Top running track right, aluminum, anodized, L= 838 mm (2' 9")		1	31060		

Suitable slide-in set

	No.
Hawa Concepta III 25/35, Pull slide-in set, left	31000
Hawa Concepta III 25/35, Pull slide-in set, right	31001

Set consisting	of:	31000	31001	No.
	Hawa Concepta III 25/35 Pull slide-in unit, left	1		31040
0000	End stop bracket Pull, steel zinc-plated	1	1	31414
	Soft closing mechanism with end stop	1	1	31221
	Hawa Concepta III Pull set of cover caps, for left-hand stop, plastic, black	1		30964
	Hawa Concepta III 25/35 Pull slide-in unit, right		1	31041
	Hawa Concepta III Pull set of cover caps, for right-hand stop, plastic, black		1	30965

Cabinet connecting parts

	mm (inch)	No.
Connector set 55 mm (2 5/32"), for exterior connection to cabinet	560 (1' 10 1/16'')	31005
Connector top 55 mm (2 5/32"), for exterior connection to cabinet	560 (1' 10 1/16'')	31430
Connector top 110 mm (4 11/32"), for two pivot/slide-in doors	500 (1' 7 11/16'')	31006
Connector bottom 110 mm (4 11/32"), for two pivot/slide-in doors	500 (1' 7 11/16'')	31246
Connector bottom 110 mm (4 11/32"), for two pivot/slide-in doors (for installation in front of fixed plinth)	26 (1 1/32'')	31007

Guides

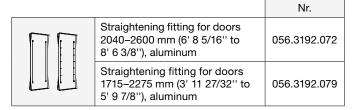
	No.
Guide for two inset pivot sliding doors, aluminum	25680

Accessories

	NO.
Support for Halemeier automatic shut-off device Matching push button item 36 979 01 for Halemeier automatic shut-off device (Safety Box)	31020

Straightening fitting

ightarrow Details under accessories frome page 265 Aluminum rew




Aluminum anodized


		No.
	Straightening fitting for doors 2240–2850 mm (7' 4 3/16" to 9' 4 7/32"), aluminum, anodized	056.3192.071
	Straightening fitting for doors 2040–2600 mm (6' 8 5/16'' to 8' 6 3/8 ''), aluminum, anodized	056.3192.082
	Straightening fitting for doors 1715–2275 mm (5' 7 17/32" to 7' 5 9/16"), aluminum, anodized, can be shortened for doors 1215–1715 mm (3'11 27/32"to 5' 7 17/32")	056.3192.080

Aluminum black anodized

		No.
	Straightening fitting for doors 2240–2850 mm (7' 4 3/16'' to 9' 4 7/32''), aluminum, black anodized	056.3192.074
	Straightening fitting for doors 2040–2600 mm (6' 8 5/16" to 8' 6 3/8"), aluminum, black anodized	056.3192.075
	Straightening fitting for doors 1715–2275 mm (5' 7 15/32" to 7' 5 9/16"), aluminum, black anodized	056.3192.081

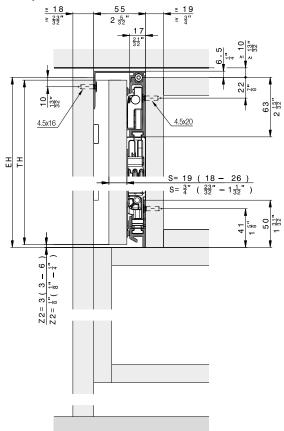
Straightening fitting

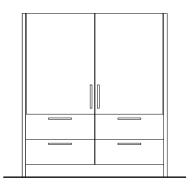


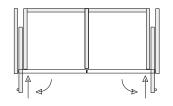


Further installation examples

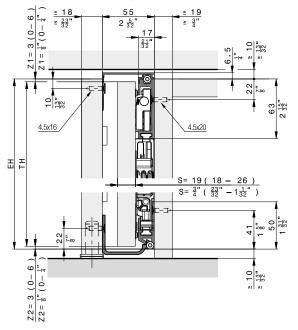
Composed cabinet

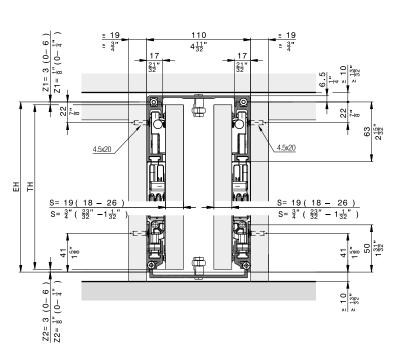




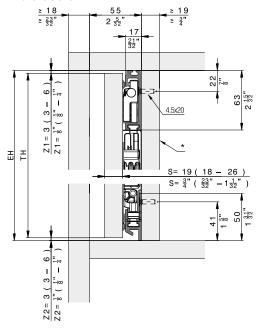


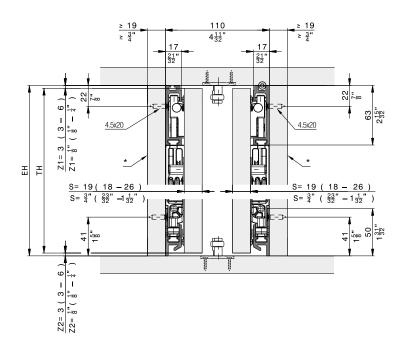
Cabinet without base panel



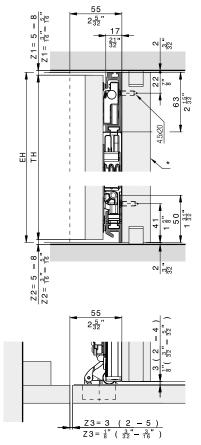


Inlaid doors





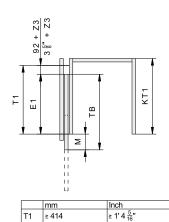
Floor-to-ceiling doors



* emovable

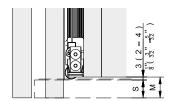
^{*} emovable

Hardware depth calculation

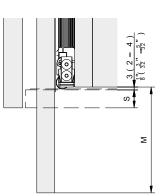


	mm	Inch
T1	TB + 92 + Z3 - M	TB + 3 ⁵ / ₈ " + Z3 - M
E1	TB - M	TB - M
М	≥S+3 ≤TB-320	≥S + $\frac{5}{8}$ " ≤TB - 1 $\frac{19}{32}$ "

Door flush with outer face



Protruding door



Instructions Videos

Accessories

- Straightening fitting from page 265

Planning/execution

Configure with just a few clicks at www.hawa.com/configurator

Further information about the product can be found on www.hawa.com.