Fitting for 2–3 top-running wooden doors up to 65 kg (143 lbs.) with screwed on running track. Optional soft close integrated in track. Design Forslide top-running.

Product highlights

Comfort Smooth, silent running with Hawa Comfort roller and

guide with zero clearance

Comfort Sophisticated soft close also for center doors and an

innovative arrangement of the components make for

very easy operation

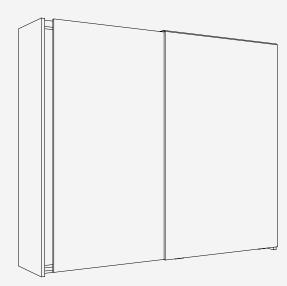
Technical specifications

Max. 65 kg (143 lbs.)

↑ Max. 2600 mm (8'6 3/8'')

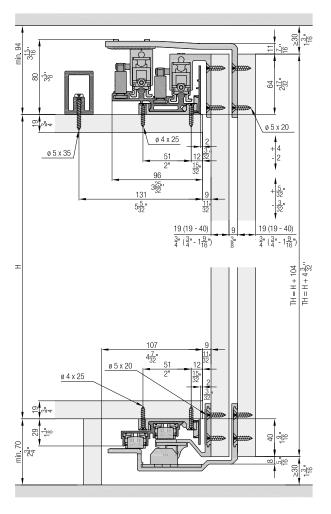
★ Max. 1400 mm (4'7 1/8'')

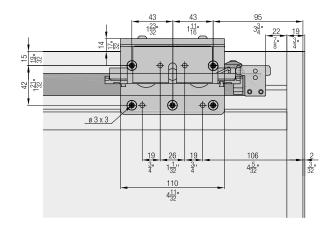
19 – 40 mm (3/4" to 1 9/16")

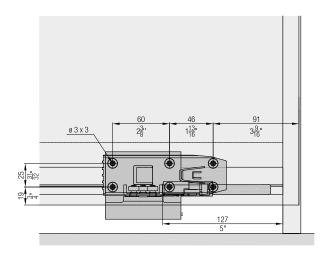


Installation examples

 $\rightarrow \, \, \Big[($







Set for 2 or 3 wooden doors

	No.
Hawa Combino 65 H FS ol, door thickness 19–40 mm (3/4"–1 9/16"), for 2 doors	055.3205.071
Hawa Combino 65 H FS ol, door thickness 19–40 mm (3/4"-1 9/16"), max. door width 1350 mm (4'5 5/32"), for 3 doors	055.3205.072

1000 11111 (4 0 0/02), 101 0 00010					
Set consisting	of:	055.3205.071	055.3205.072	No.	
	Running gear, interior door, aluminum, anodized	2	4	055.3150.071	
	Running gear bracket, exterior door, steel, zinc-plated	2	2	055.3159.071	
	Running gear, exterior door, aluminum, anodized	2	2	055.3158.071	
	Anti-derailment device, plastic, red	4	6	055.0279.001	
	Guide bracket, interior door, aluminum, anodized	2	4	055.3178.071	
	Guide bracket, exterior door, aluminum, anodized	2	2	055.3179.071	
E PO III d	Guide plate, plastic, gray	4	6	055.0269.001	
	Stopper, left, plastic, gray	2	2	055.3163.071	
	Stopper, right, plastic, gray	2	2	055.3163.072	
	Stopper guide, plastic, gray	4	4	055.3135.071	
A STE	Door follower, with soft close, plastic, gray	1	2	055.0268.001	
	Activator, for door follower, steel, zinc-plated	1	2	055.0259.101	
	Rounded head screw, M5x16 mm, steel, zinc-plated	4	4	600.0000.782	
	Countersunk head screw, 5x20 mm, steel, zinc-plated	42	62	600.0000.787	
©	Thread-cutting rounded head screw, M4x8 mm, steel, zinc-plated	1	2	762.7009.100	
***************************************	Thread-cutting head screw, M4x8 mm, steel, zinc-plated	4	6	600.0000.344	
	Thread-cutting counter- sunk head screw, M3x6 mm, steel, zinc-plated	2	4	600.0000.789	
	Buffer, with adhesive, 2-piece set		1	053.3364.051	

Track sets

	No.
Hawa Combino 65/80 H FS ol, 2500 mm (8'2 7/16")	055.3211.071
Hawa Combino 65/80 H FS ol, 4000 mm (13'1 15/32'')	055.3211.072

Set consisting	of:	mm (inch)	055.3211.071	055.3211.072	No.
	Double running track, aluminum, anodized	2500 (8'2 7/16'')	1		055.3183.250
	Double guide track, aluminum, anodized	2500 (8'2 7/16'')	1		055.3184.250
	Panel profile running track, aluminum, anodized	2500 (8'2 7/16'')	1		055.3181.250
	Panel profile guide track, aluminum, anodized	2500 (8'2 7/16'')	1		055.3182.250
	Panel profile cover, aluminum, anodized	1300 (4'3 3/16'')	1		055.3170.130
	Fixing adapter, zinc-plated		15	20	055.3180.071
	Drilling jig, plas anthracite	tic,	1	1	055.0316.001
~	Countersunk head screw, 4x25 mm, steel, zinc-plated		60	80	766.5042.125
	Double running track, aluminum, anodized	4000 (13'1 15/32'')		1	055.3183.400
	Double guide track, aluminum, anodized	4000 (13'1 15/32'')		1	055.3184.400
	Panel profile running track, aluminum, anodized	4000 (13'1 15/32'')		1	055.3181.400
	Panel profile guide track, aluminum, anodized	4000 (13'1 15/32'')		1	055.3182.400
	Panel profile cover, aluminum, anodized	1600 (5'3")		1	055.3170.160

Reinforcement profile

Soft close For soft closing in opening and closing direction order 2 sets.

	No.
Hawa Combino 65 H FS ol, up to 65 kg (143 lbs.), 2 pieces	055.3206.071

Set consisting	of:	055.3206.071	No.
	Soft close, right, up to 65 kg (143 lbs.)	1	055.3187.074
	Soft close, left, up to 65 kg (143 lbs.)	1	055.3187.073
	Activator, for soft close, plastic, gray	2	055.3186.071
\(\rightarrow\)	Thread-cutting rounded head screw, M4x20 mm, steel, zinc-plated	2	600.0000.783
20/2	Thread-cutting countersunk head screw, M4x10 mm, steel, zinc-plated	2	600.0000.778

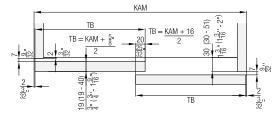
Soft close center door

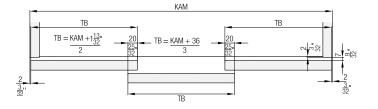
			No.
Hawa Combino 65/80 H FS ol, center door			055.3207.071
Set consisting	of:	055.3207.071	No.
	Soft close, center door	1	055.3197.071
	Activator, for soft close center door	1	055.3198.071
00	Rubber buffer, plastic, transparent	2	055.0318.001
	Thread-cutting rounded head screw, M4x10 mm, steel, zinc-plated	1	600.0000.790

Accessories

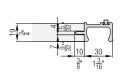
		NO.	
	Soft close for guide (recommended from a door ratio bigger than 1:3. Can only be used with a soft close.)	055.3219.051	

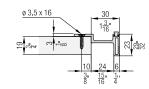
Calculations

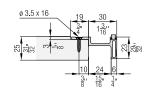


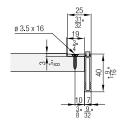


Handle profiles

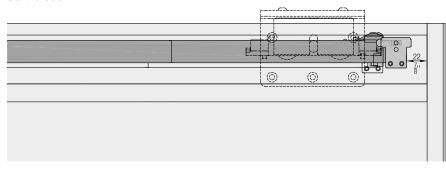


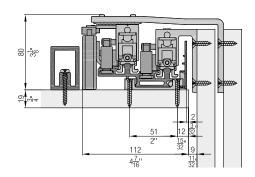


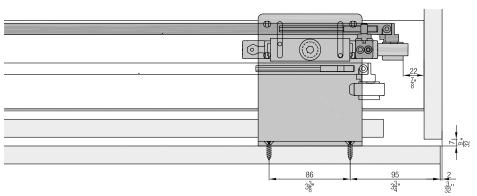




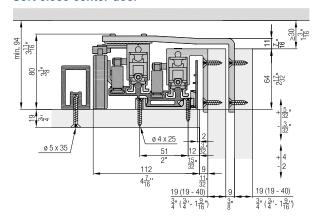
Soft close







Soft close center door



Accessories

- Straightening fitting from page 266
 Handle profiles from page 268
 Order overview soft close from page 270

Planning/execution

Further information about the product can be found on www.hawa.com.