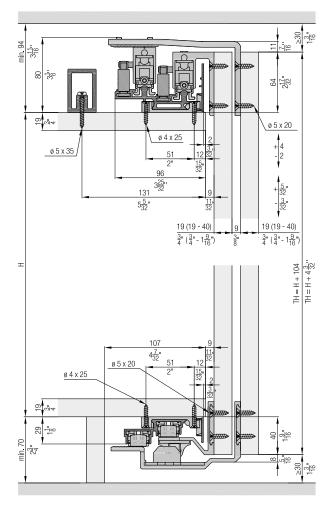
Fitting for 2–3 top-running wooden doors up to 80 kg (176 lbs.) with screwed on running track. Optional soft close integrated in track. Design Forslide top-running.

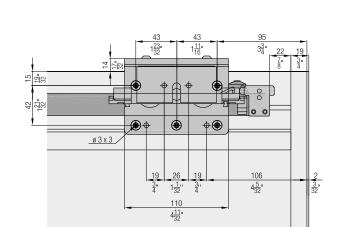
Comfort Smooth, silent running with Hawa Comfort roller and guide with zero clearance Comfort Sophisticated soft close also for center doors and an innovative arrangement of the components make for very easy operation Technical specifications

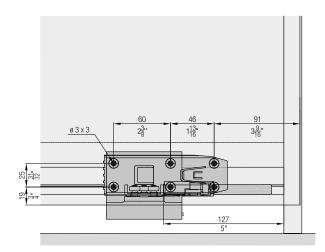
\triangle	Max.	80 kg (176 lbs.)				
$\stackrel{\wedge}{\downarrow}$	Max.	2800 mm (9'2 1/4'')				
$\stackrel{\leftarrow}{=}$	Max.	1600 mm (5'3'')				
→[]←		19–40 mm (3/4'' to 1 9/16'')				

Installation examples

Product highlights







Set for 2 or 3 wooden doors

				No.
Hawa Combino 80 H FS ol, door thickness 19–40 mm (3/4''–1 9/16''), for 2 doors				055.3205.073
Hawa Combino 80 H FS ol, door thickness 19–40 mm (3/4"-1 9/16"), max. door width 1350 mm (4'5 5/32"), for 3 doors			055.3205.074	
Set consisting of:		055.3205.073	055.3205.074	No.
	Running gear, interior door, aluminum, anodized	2	4	055.3150.071
	Running gear bracket, exterior door, steel, matt nickel-plated	2	2	055.3159.072
	Running gear, exterior door, aluminum, anodized	2	2	055.3158.071
F	Anti-derailment device, plastic, red	4	6	055.0279.001
	Guide bracket, interior door, aluminum, anodized	2	4	055.3178.071
	Guide bracket, exterior door, aluminum, anodized	2	2	055.3179.071
and a	Guide plate, plastic, gray	4	6	055.0269.001
	Stopper, left, plastic, gray	2	2	055.3163.071
	Stopper, right, plastic, gray	2	2	055.3163.072
	Stopper guide, plastic, gray	4	4	055.3135.071
Asta	Door follower, with soft close, plastic, gray	1	2	055.0268.001
	Activator, for door follower, steel, zinc-plated	1	2	055.0259.101
LI.S.	Rounded head screw, M5x16 mm, steel, zinc-plated	4	4	600.0000.782
ely.	Countersunk head screw, 5x20 mm, steel, zinc-plated	42	62	600.0000.787
6	Thread-cutting rounded head screw, M4x8 mm, steel, zinc-plated	1	2	762.7009.100
 Main 	Thread-cutting head screw, M4x8 mm, steel, zinc-plated	4	6	600.0000.344
212	Thread-cutting counter- sunk head screw, M3x6 mm, steel, zinc-plated	2	4	600.0000.789
	Buffer, with adhesive, 2-piece set		1	053.3364.051

Track sets

	No.	
Hawa Combino 65/80 H FS ol, 2500 mm (8'2 7/16'')	055.3211.071	
Hawa Combino 65/80 H FS ol, 4000 mm (13'1 15/32'')	055.3211.072	

П

Set consisting	of:	mm (inch)	055.3211.071	055.3211.072	No.
	Double running track, aluminum, anodized	2500 (8'2 7/16'')	1		055.3183.250
	Double guide track, aluminum, anodized	2500 (8'2 7/16'')	1		055.3184.250
	Panel profile running track, aluminum, anodized	2500 (8'2 7/16'')	1		055.3181.250
	Panel profile guide track, aluminum, anodized	2500 (8'2 7/16'')	1		055.3182.250
	Panel profile cover, aluminum, anodized	1300 (4'3 3/16'')	1		055.3170.130
	Fixing adapter, zinc-plated		15	20	055.3180.071
	Drilling jig, plastic, anthracite		1	1	055.0316.001
Se	Countersunk head screw, 4x25 mm, steel, zinc-plated		60	80	766.5042.125
	Double running track, aluminum, anodized	4000 (13'1 15/32'')		1	055.3183.400
	Double guide track, aluminum, anodized	4000 (13'1 15/32'')		1	055.3184.400
	Panel profile running track, aluminum, anodized	4000 (13'1 15/32'')		1	055.3181.400
	Panel profile guide track, aluminum, anodized	4000 (13'1 15/32'')		1	055.3182.400
	Panel profile cover, aluminum, anodized	1600 (5'3'')		1	055.3170.160

Reinforcement profile

		mm (inch)	No.
	Reinforcement profile, aluminum, anodized, pre-drilled,	2500 (8'2 7/16'')	055.3185.250
	recommended from a span width of 800 mm (2'7 1/2'')	4000 (13'1 15/32'')	055.3185.400

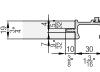
Soft close

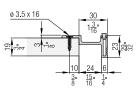
	No.			
Hawa Combino 80 H FS ol, up to 80 kg (176 lbs.), 4 pieces			055.3206.072	
Hawa Combino 80 H FS ol, up to 80 kg (110-176 lbs.), 6 pieces			055.3206.073	
Set consisting of:		055.3206.072	055.3206.073	No.
	Soft close, right, up to 80 kg (176 lbs.)	2	2	055.3187.072
	Soft close, left, up to 80 kg (176 lbs.)	2	2	055.3187.071
A	Activator, for soft close, plastic, gray	4	6	055.3186.071
-	Soft close for guide (recommended from a door ratio bigger than 1:3. Can only be used with a soft close.)	4	4	055.3148.071
Se	Thread-cutting rounded head screw, M4x20 mm, steel, zinc-plated	4	4	600.0000.783
	Thread-cutting counter- sunk head screw, M4x10 mm, steel, zinc-plated	4	4	600.0000.778
	Soft close, with 3 doors, up to 80 kg (176 lbs.)		2	055.3189.071
	End stop, interior door, in opening direction, steel, zinc-plated		2	055.0304.101
242	Thread-cutting rounded head screw, M4x12 mm, steel, zinc-plated		2	600.0000.785

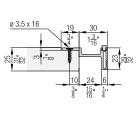
Soft close center door

			No.
EKU Combino 65/80 H FS ol, center door			055.3207.071
Set consisting of:		055.3207.071	No.
	Soft close, center door	1	055.3197.071
	Activator, for soft close center door	1	055.3198.071
00	Rubber buffer, plastic, transparent	2	055.0318.001
els.	Thread-cutting rounded head screw, M4x10 mm, steel, zinc-plated	1	600.0000.790

Handle profiles







20 25 32

ΤB

 $TB = \frac{KAM + 1\frac{13}{32}}{KAM + 1\frac{13}{32}}$

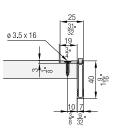
 $\frac{2}{\frac{3}{32}}$

2

KAM

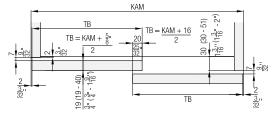
 $-TB = \frac{KAM + 36}{3}$

TB



ΤB

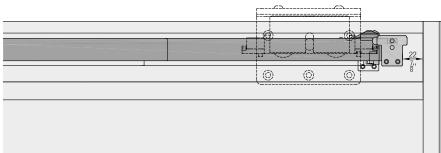
Calculations

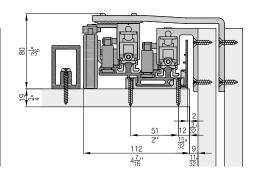


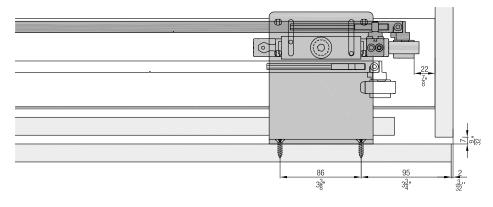


Hawa Combino 80 H FS ol

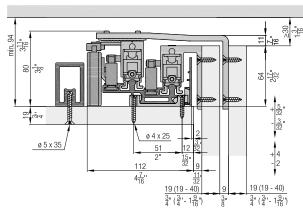
Soft close







Soft close center door



Accessories

Straightening fitting from page 266
Handle profiles from page 268
Order overview soft close from page 270

Planning/execution

Further information about the product can be found on www.hawa.com.